

Utilization and perception of same-day discharge in electrophysiological procedures and device implantations: an EHRA survey

Sebastian König^{1,2}*, Martin Svetlosak ¹ ³, Marcin Grabowski⁴, David Duncker ¹ ⁵, Vivien K. Nagy⁶, Stefan Bogdan⁷, Philippe Vanduynhoven⁸, Syed Mohammad Afzal Sohaib⁹, Katarzyna Malaczynska-Raipold¹⁰, Deirdre A. Lane¹¹, Radoslaw Lenarczyk ¹², Andreas Bollmann^{1,2}, Gerhard Hindricks^{1,2}, Tatjana S. Potpara^{13,14}, and Jedrzej Kosiuk^{4,15}

¹Department of Electrophysiology, Heart Center Leipzig at University Hospital, Strümpellstraße 39, 04289 Leipzig, Germany; ²Leipzig Heart Institute, Leipzig, Germany; ³Department for Arrhythmias and Cardiostimulation, National Institute for Cardiovascular Diseases, Bratislava, Slovakia; ⁴Department of Cardiology, Medical University of Warsaw, Warsaw, Poland; ⁵Department of Cardiology and Angiology, Hannover Medical School, Hannover Heart Rhythm Center, Hannover, Germany; ⁶Semmelweis University Heart and Vascular Center, Budapest, Hungary; ⁷Clinical Emergency Hospital of Bucharest, Clinical Electrophysiology and Pacing Laboratory, Bucharest, Romania; ⁸Department of Cardiology, Arrhythmia Clinic Aalst, Aalst, Belgium; ⁹Barts Heart Center, St Bartholomew's Hospital, London, UK; ¹⁰Royal Brompton & Harefield NHS Foundation Trust, Heart Division, London, UK; ¹¹University of Liverpool and Liverpool Heart and Chest Hospital, Liverpool Centre for Cardiovascular Science, Liverpool, UK; ¹²Department of Cardiology Congenital Heart Disease and Electrotherapy, Silesian Medical University, Zabrze, Poland; ¹³School of Medicine, University of Belgrade, Serbia; ¹⁴Clinical Centre of Serbia, Cardiology Clinic, Belgrade, Serbia; and ¹⁵Department of Cardiology, Helios Hospital Köthen, Köthen, Germany

Received 7 September 2020; editorial decision 10 September 2020; accepted 21 September 2020

Abstract

The aim of this European Heart Rhythm Association (EHRA) survey was to assess the utilization of same-day discharge (SDD) in electrophysiology (EP). An online-based questionnaire was shared with the EHRA community between 12 and 30 June 2020 and recorded institutional information, complication assessment, recent experiences, and opinions regarding possible advantages or concerns with SDD. In total, 218 responses from 49 countries provided information on current SDD management. Overall, SDD was implemented in 77.5%, whereas this proportion was significantly higher in tertiary and high-volume centres (83.8% and 85.3%, both P < 0.01). The concept of SDD was most commonly used following implantations of cardiac event recorders (97%), diagnostic EP procedures (72.2%), and implantations of pacemakers with one or two intracardiac leads (50%), while the lowest SDD utilization was observed after catheter ablations of left atrial or ventricular arrhythmias. Within SDD-experienced centres, \sim 90% respondents stated that this discharge concept is recommendable or highly recommendable and reported that rates of increased rehospitalization and complication rates were low. Most respondents assumed a better utilization of hospital resources (78.2%), better cost effectiveness (77.3%), and an improved patients' comfort but were concerned about possible impairment of detection (72.5%) and management (78.7%) of late complications. In conclusion, >75% of respondents already implement SDD following EP interventions with a large heterogeneity with regard to specific procedures. Further research is needed to confirm or disprove existing and expected benefits and obstacles.

Keywords

Electrophysiology • Same-day discharge • Catheter ablation • Cardiac electronic device implantation • European Heart Rhythm Association survey

Introduction

The prevalence of cardiac arrhythmias has increased over the years and a further increase of patient numbers and concomitant electrophysiological (EP) procedures is likely for the future. 1-7 Finding the optimal workflow to treat these patients safely and efficiently is therefore of great medical and socio-economic importance. Constantly improving technologies and experience in EP interventions and cardiac implantable electronic device (CIED) surgery led to a decrease in complication rates.^{8–11} This has resulted in the introduction of same-day discharge (SDD) concepts following various EP procedures to further optimize resource management. However, for most interventions there are no specific recommendations with regard to the preferable clinical management in official guidelines and data regarding the actual implementation of this practice are scarce. $^{12-15}$ Therefore, the aim of this European Heart Rhythm Association (EHRA) survey was to (i) assess to what extent SDD is currently utilized with respect to institutional differences, (ii) describe experiences with SDD, and (iii) record clinicians' perceptions and opinions concerning the possibility of future implementation and expansion of this practice.

Methods

The questionnaire has been prepared by the EHRA Young Electrophysiologists group in collaboration with the EHRA Scientific Initiatives Committee. The survey was assessed prospectively and all EHRA members and members of the EHRA Young Electrophysiologists network were invited to participate from 12 to 30 June 2020 via an electronic link (the full Questionnaire is provided in Supplementary material online). The response was voluntary and anonymous. The online-based questionnaire (https://www.surveymonkey.com) was structured into four blocks including institutional information, physicians' experiences with SDD, opinions regarding possible advantages and concerns with respect to SDD and complication assessment within the corresponding centre. Centre volume was defined according to the median of performed EP procedures per year.

Statistical analysis

Statistical analysis was performed using SPSS version 17.0 (IBM Corp., Armonk, NY, USA). Relative distribution is given for each question as percentage within answers. In case of missing data for a particular question, percentages within respondents are shown and the number of n/N is given with n as the number of respondents for this question and N as the total number of respondents. Continuous variables were described with mean (\pm standard deviation) or median [inter-quartile range (IQR) as 25th to 75th quartiles] depending on the existence of Gaussian distribution which was tested by Kolmogorov–Smirnov test. Results were compared between groups with Student's t-test (for continuous variables) or Fisher's exact probability test (for dichotomous variables). χ^2 test was used to compute relationships between nominal variables. Kruskal–Wallis test was used to compare more than two subgroups with unequal variances. A double-sided $P \leq 0.05$ was considered statistically significant.

Results

In total, 218 participants (6.5% response rate with regard to all invitations) from 49 countries completed the survey. Most responses

came from Germany (n = 23), the UK (n = 18), and Italy (n = 17, see Supplementary material online, *Table S1*). Participants were affiliated most frequently to university or tertiary hospitals with a specialized department of cardiology (73.4%), followed by community or district hospitals with a specialized cardiological subunit (19.3%) and private hospitals (6.0%). Only three responses came from clinicians employed at community or district hospitals without a specialized cardiological subunit or private medical offices. The median numbers of EP procedures and device implantations per centre and year were 450 (IQR 473) and 500 (IQR 400), respectively, and they were performed by a median of 7 electrophysiologists (IQR 9).

Current same-day discharge practice

Overall, SDD following EP or CIED procedures was implemented by 77.5% of respondents. Centre type was a major contributor towards SDD utilization (*Figure 1*), with SDD being used in 83.8% in university hospitals/tertiary centres, 53.8% in private hospitals, 61.9% and 66.7% in district/community hospitals with and without a specialized cardiology subunit, respectively (p < 0.01, *Figure 1*). The SDD implementation was more common in high-volume centres compared with low-volume centres (85.3% vs. 64.8%, OR 3.15, 95% CI 1.54–6.44, P < 0.01). A median of 30% of all patients (IQR 52%) were discharged the same day and experience with SDD was present for a median of 5 years (IQR 7 years). SDD rates per country and geographic region (according to EURObservational Research Programme) are listed in Supplementary material online, *Tables S1 and S2*.

In responses from centres with existing SDD concepts, their application varied with regard to specific procedures. SDD was most common following the insertion of implantable cardiac event recorders (97.0%), diagnostic EP studies (72.2%), implantation of pacemakers with one or two intracardiac leads (50%), catheter ablation (CA) of common atrial flutter (47.8%), and CA of specific supraventricular arrhythmias other than atrial fibrillation (AF) or atrial flutter (47.7%). Correlation between SDD utilization following EP and CIED procedures within one response was high (R = 0.56, P < 0.01). Concerning interventions in which SDD has not been used so far, for most catheter-based and device-related procedures at least 50% of respondents with overall SDD experience could imagine implementing it in the future. Only for left atrial CAs and CA of ventricular tachycardia, the practice of SDD was not a conceivable management option for most clinicians neither now nor in the future. More commonly, SDD was used following the latter procedures by respondents working in university hospitals/tertiary centres (34.3% vs. 3.4%, P < 0.01), high-volume centres (42.1% vs. 13.8%, P < 0.01), and in hospitals also implementing SDD following CIED procedures (P < 0.01for each device). There were regional differences with SDD use in this subgroup in 88.9% in the UK, 50% in Spain but 0% each in Italy and Germany. Detailed results are shown in Table 1 and Figure 2.

Among centres not currently implementing SDD concepts, response rate regarding previous execution or possible future use of SDD was low (n/N = 13/49, 26.5%). Approximately 70% of respondents could envisage applying SDD approaches in the future following diagnostic EP studies, pacemaker implantations with one or two intracardiac leads, and insertion of implantable cardiac event recorders. Each slightly <50% did so for CA of common atrial flutter and implantation of subcutaneous defibrillators. Regarding other procedures

EHRA survey 3

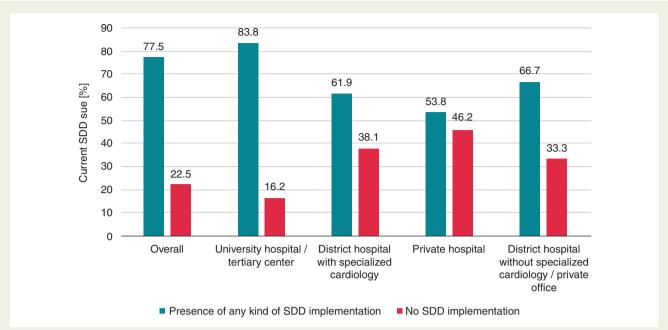


Figure I Utilization of same-day discharge following electrophysiological procedures or CIED implantations. CIED, cardiac implantable electronic device; SDD, same-day discharge.

Table I Utilization of same-day discharge within specific pro	cedures/interventions
---	-----------------------

Procedure/intervention	Response, n/N	SDD is implemented (%)	No SDD, but can be imagined (%)	No SDD, no future SDD (%)
PVI (cryo)	157/169	20.4	36.3	43.3
PVI (radiofrequency)	159/169	15.7	31.4	52.8
Left atrial CA (arrhythmia other than AF)	157/169	24.8	29.3	45.9
CA of common atrial flutter	157/169	47.8	35.0	17.2
EP study without ablation	162/169	72.2	21.6	6.2
EP with CA of other atrial arrhythmias	155/169	47.7	32.9	19.4
CA of VT (idiopathic)	157/169	24.2	26.1	49.7
CA of VT (scar-related)	156/169	6.4	10.9	82.7
pacemaker (1/2 chamber)	168/169	50.0	35.7	14.3
CRT-P/D	166/169	27.7	36.1	36.1
ICD (1/2 chamber)	166/169	39.2	34.9	25.9
Leadless pacemaker	154/169	18.2	43.5	38.3
Subcutaneous defibrillator	160/169	20.6	42.5	36.9
Cardiac implantable event recorder	167/169	97.0	2.4	0.6

CA, catheter ablation; CRT-P/D, cardiac resynchronization therapy-pacemaker/defibrillator; EP, electrophysiological; ICD, implantable cardioverter-defibrillator; PVI, pulmonary vein isolation; SDD, same-day discharge; VT, ventricular tachycardia.

queried, the majority of respondents also was reluctant to implement SDD in the future.

Perception of same-day discharge

In centres with SDD experience (n/N = 168/169, 99.4%), 89.3% reported that SDD was advised or strongly advised under certain conditions as opposed to 63.9% of respondents from centres

inexperienced in SDD (n/N = 36/49, 73.5%) who stated that SDD was not recommended (P < 0.01 for comparison of answering distribution between groups). Physicians reported negative experiences associated with implementing SDD (n/N = 139/169, 82.2%) related to patients' discomfort (24.5%), reimbursement issues (20.1%), or increased work load due to accelerated processes (12.9%). Less often considered negative attributes of SDD were higher rehospitalization

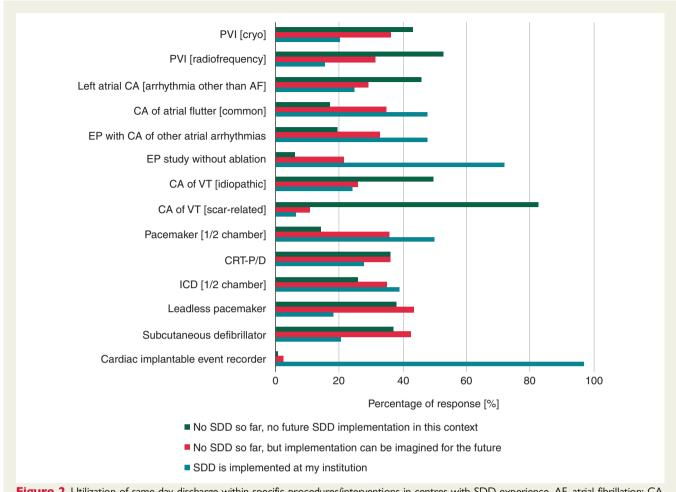


Figure 2 Utilization of same-day discharge within specific procedures/interventions in centres with SDD experience. AF, atrial fibrillation; CA, catheter ablation; CRT-P/D, cardiac resynchronization therapy-pacemaker/defibrillator; EP, electrophysiological; ICD, implantable cardioverter-defibrillator; PVI, pulmonary vein isolation; SDD, same-day discharge; VT, ventricular tachycardia.

rates (5.0%), complications (4.3%), or treatment costs (2.2%) as influencing factors. About half of the respondents (50.4%) denied any negative experiences associated with SDD.

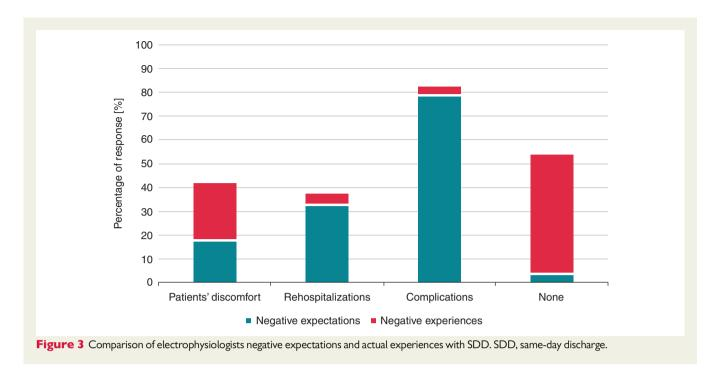
Of all respondents (n/N = 211/218, 96.8%), a better utilization of hospital resources, improved cost effectiveness, and patients' comfort was expected by 78.2%, 77.3%, and 63.0%, respectively, whereas \sim 7% could not see any benefits neither for patients nor for clinicians. Respondents were concerned about delays in detecting (72.5%) and managing (78.7%) late complications following specific interventions and almost one-third (32.7%) feared of higher rehospitalization rates. An insufficient primary care network for patients to refer to after hospital discharge (53.1%), conflicting expectations of patients (46.4%), the need for additional personal (37.9%), and a lack of structural feasibility (31.3%) as well as reimbursement issues (30.3%) were seen as potential obstacles in further implementation and expansion of SDD. SDD was abandoned because of delayed detection of complications (8.8%, not specified whether feared or actually experienced), problems with regard to structural feasibility (5.9%) or reimbursement (3.9%), increased rehospitalization rates (4.4%), discomfort of patients (3.4%), and missing availability of patients'

transport post-discharge on the same day (1.0%). Figure 3 juxtaposes overall negative expectations and actual past experiences with SDD.

Patient-related and procedure-related factors influencing same-day discharge

Patient-related and procedure-related variables being important to the majority of participating physicians (n/N = 204/218, 93.6%) were identified, with frailty (80.9%), ending hour of the procedure (75.5%), age (74.0%), recovery from sedation (72.1%), duration of the procedure (70.1%), and symptomatic heart failure with New York Heart Association functional class III/IV (70.1%) being the most relevant factors. All of the listed variables were important to 7.4%, and 1.5% of respondents stated that none of the mentioned factors was relevant to them in this context. The impact of anaesthetic protocols on SDD was further specified: 18.1% of respondents would use SDD irrespective to the type of anaesthesia, 23.0% would do so in patients who had someone to look after them for the first night post-discharge, 45.1% stated that SDD is an option only following conscious sedation but not general anaesthesia, and 13.7% would discharge patients the

EHRA survey 5



same day following procedures under local anaesthesia only. The results are shown in *Figure 4*.

Complication assessment

A structured assessment of complications following EP procedures and/or device implantations was reported by 75.9% of respondents (n/N = 195/218, 89.4%). In 9.7% and 2.1%, such quality measurement was only implemented following CIED operations or EP procedures, respectively, and 64.1% of respondents recorded complications for both kind of procedures. No structured complication registration was reported by 24.1% of respondents. Complication assessment following EP procedures correlated with SDD use (R = 0.13, P = 0.048), but overall complication assessment did not. The rate of complications detected after >6h from the end of the procedure was requested and median estimated percentages were 3% following EP (IQR 4%, n/N = 184/218, 84.4%) and CIED procedures (IQR 8%, n/N = 184/218, 84.4%)N = 192/218, 88.1%) each. In addition to physical examination, 84.4% of respondents routinely used other diagnostic tests to rule out procedure-related adverse events (71.1% following CIED surgery, 53.7% following EP procedures). Those examinations were usually performed the next day (63.1%) and less often on the day of the procedure (29.2%) or \geq 2 days afterwards (7.7%). It seemed feasible and reasonable to perform the necessary diagnostic tests on the same day without deterioration of detection of complications for 62.1% of the respondents (n/N = 195/218, 89.4%).

Discussion

This physician-based EHRA survey provided a detailed insight into current implementation and perception of the SDD concept in the field of electrophysiology (EP) within the EHRA community. The main findings were (i) SDD was implemented in any form in 77.5% of

the respondents' hospitals in almost one-third of their patients, (ii) there were significant differences in SDD utilization with regards to the centre type/volume and geographical region, and (iii) SDD use was conceivable or already used for most procedures except left atrial CAs and CAs of ventricular arrhythmias. Moreover, 89.3% of respondents from centres currently implementing SDD concepts considered this concept to be recommendable or highly recommendable, whereas 63.9% of respondents from centres without SDD practice would not advise such discharge policy.

To the best of our knowledge, there is no comparable survey addressing discharge concepts following EP procedures or CIED surgery. The response rate within our survey is comparable with that of other recent EHRA surveys. 16,17 However, guideline conformity could not be investigated as there are no specific recommendations for post-procedural patient management neither for catheter-based EP procedures nor for CIED operations. 12-15,18 Overall, SDD is implemented in the majority of centres of participating physicians. The higher rates of SDD use within the university environment and in high-volume facilities compared with other centres is not surprising as similar trends were shown in patients with percutaneous coronary artery interventions. 19,20 While the concept of day-care has already become established for specific procedures like diagnostic EP studies, SDD was not considered feasible by a relevant proportion of participants for other interventions. Our data showed, however, that respondents using SDD following EP interventions were likely to also implement this discharge concept after CIED surgery. Although with overall lower SDD utilization rates, respondents from nonuniversity/tertiary centres more commonly discharged patients the same day following CIED compared with EP procedures which explains the higher SDD rates in this group.

There is a paucity of large multicentre datasets on patients' safety in the context of SDD in EP. Nonetheless, existing studies mostly contradict the perception of lacking feasibility. In the context of

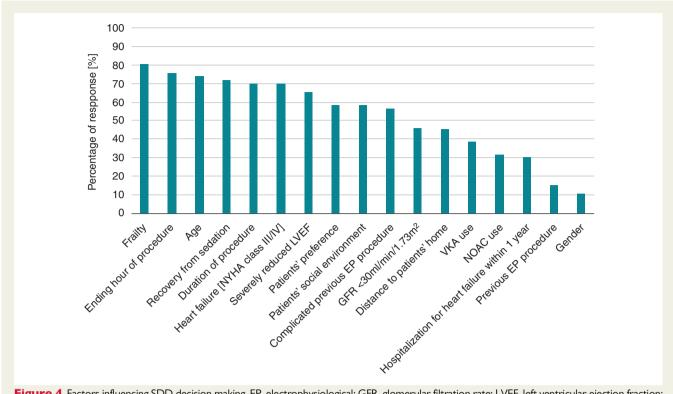


Figure 4 Factors influencing SDD decision making. EP, electrophysiological; GFR, glomerular filtration rate; LVEF, left ventricular ejection fraction; NYHA, New York Heart Association; NOAC, novel oral anticoagulants; VKA, Vitamin K antagonists; SDD, same-day discharge.

pulmonary vein isolation (PVI), the implementation of SDD could be achieved in up to 89% of cases with low complication and readmission rates compared with standard overnight care. Two singlecentre studies reported that SDD also was also safe following selected ICD implantations and there was no increased risk of complications. This was confirmed by a large US registry showing no differences in the rates of death, all-cause readmissions, and device-related readmissions at 90 days post-ICD implantation with a corresponding increase in SDD rates within the inclusion period. Even in the context of newer and less commonly implanted CIEDs like subcutaneous ICDs and leadless intracardiac pacemakers, day-care implementation in an experienced centre seems possible. However, no data are available for CAs of ventricular tachycardia, which is in line with the perception of the majority of participants of our survey.

Regarding negative experiences with SDD, patients' discomfort was most commonly reported, followed by economical and structural issues, while higher rehospitalization and complication rates and rising treatment costs were mentioned only by the minority of respondents which is in line with published data. ²⁸ In terms of treatment costs, a significant reduction was shown for SDD concepts in left atrial CA. ^{29,30} There are no data about patient beliefs on SDD in the field of EP. Referring to other patient cohorts, SDD has been perceived as favourable and was associated with high satisfaction scores in patients with minor non-cardiac surgery. ^{31,32} Similar findings were reported in several patient cohorts following percutaneous coronary interventions. ^{33–35}

Among factors potentially influencing decision making regarding SDD, procedure-related factors (duration/ending hour) were most commonly chosen in our survey. A longer procedural duration has been shown to predict a failing early discharge. 30,36 However, procedural duration alone has not been associated with complication rates following CA of AF in a meta-analysis and should therefore not be used as the only criterion to exclude SDD in cases in whom a sufficient monitoring period can be ensured.³⁷ Recovery from sedation was also considered relevant and most respondents stated that SDD should be applied only following conscious sedation, but not following general anaesthesia. On one hand, the latter was used as an exclusion criterion in one trial evaluating SDD in patients after PVI.²⁹ On the other hand, two studies proved SDD to be safe in patients undergoing PVI irrespective of anaesthetic management. 30,36 Patientrelated factors like age, frailty, comorbidities, and in particular a severely reduced left ventricular ejection fraction are associated in variable extent with short-term complication risk following CA of atrial or ventricular arrhythmias and CIED surgery, thus understandably influencing the local discharge policy in our survey.^{38–41} Nevertheless, in cohorts who underwent left-sided atrial CAs, patients' age was not different between groups in whom SDD has been realized or not.30,36 Gender and treatment with different oral anticoagulants were considered relevant only by a minority of participants in our survey, as also reported in previous studies especially concerning CA of atrial arrhythmias, wherein those factors were not predictive for success of SDD. 30,36 Moreover, improvements in anticoagulation regimens were made in the context of CA of AF, common atrial flutter, and in CIED surgery. 42-46

EHRA survey 7

There is a lack of data regarding the timing of occurrence of complications following EP and CIED procedures especially when considering the mentioned changes in antithrombotic treatment. The vast majority of respondents assumed most adverse events to occur within the first 6 h post-intervention. At least one small PVI study reported no complications occurring after 6 h post-ablation but this has to be interpreted with caution due to the overall low number of included procedures. However, it has not been proven whether the extension of the inpatient stay for another night leads to a relevant improvement of the detection of late complications. Of course, this only applies to a situation in which an adequate infrastructure to carry out all necessary examinations on the day of the corresponding intervention is in place to detect relevant complications.

Limitations

The response rate was 6.5% with respect to the number of emails sent out to the EHRA community and therefore the results of this survey represent the opinions and experiences of a highly selected group of physicians with most respondents working in university hospitals or tertiary centres. Generalizability of our findings may be limited. Due to the mode of physician selection and the invitation to the survey, there is the potential bias of multiple responses coming from one centre which would influence results. According to data protection requirements and anonymous response status, the data provide no further information in this regard.

Conclusions

This EHRA survey shows that >75% of all respondents and >85% of respondents from high-volume centres already implement SDD following EP interventions, but there is a large heterogeneity concerning specific procedures. Approximately 90% of participants from centres with SDD-experience found SDD to be recommendable or highly recommendable under certain conditions. Although several benefits of SDD can be envisaged, the fear of an insufficient post-interventional primary care limits a further increase in SDD use. More research is needed to confirm or disprove existing or expected benefits and obstacles.

Supplementary material

Supplementary material is available at Europace online.

Acknowledgements

This document has been produced in collaboration with the Scientific Initiatives Committee of the European Heart Rhythm Association: Tatjana S. Potpara (Chair), Radoslaw Lenarczyk (Co-Chair), Giulio Conte, Georghe Andrei Dan, Michal Farkowski, Malcolm Finlay, Estelle Gandjbakhch, Konstantinos E. Iliodromitis, Kristine Jubele, Deirdre A. Lane, Eloi Marijon, Francisco Marin, Frits Prinzen, and Daniel Scherr.

Conflict of interest: There has been no funding related to this study. M.S. received consultant fees from Abbott and travel grants from Boston Scientific and Biotronik. D.D. received lecture honorary, travel grants, and/or a fellowship grant from Abbott, Astra Zeneca,

Bayer, Biotronik, Boehringer Ingelheim, Boston Scientific, Medtronic, Microport, Pfizer, and Zoll. K.M.R. received lecture honorary, travel grants and/or a fellowship grant from Abbott, Biotronik, Medtronic, and Biosense Webster. None of the listed grants are related to the scientific work of this study. The other authors state that there is no conflict of interest.

Data availability

The data underlying this article will be shared on reasonable request to the corresponding author.

References

- de Vries LM, Dijk WA, Hooijschuur CA, Leening MJ, Stricker BH, van Hemel NM. Utilisation of cardiac pacemakers over a 20-year period: results from a nationwide pacemaker registry. Neth Heart J 2017;25:47–55.
- Griffiths RI, Amorosi SL, Jacobsen CM, McBee PJ, Menzin J, Reynolds MR. Costs and complications associated with transvenous lead reoperation in cardiac implantable electronic devices. J Cardiovasc Electrophysiol 2020;31:503–11.
- 3. Konig S, Ueberham L, Muller-Rothing R, Wiedemann M, Ulbrich M, Sause A et al. Catheter ablation of ventricular arrhythmias and in-hospital mortality: insights from the German-wide Helios hospital network of 5052 cases. *Europace* 2020; 22:100-8
- Konig S, Ueberham L, Schuler E, Wiedemann M, Reithmann C, Seyfarth M et al. In-hospital mortality of patients with atrial arrhythmias: insights from the German-wide Helios hospital network of 161 502 patients and 34 025 arrhythmia-related procedures. Eur Heart J 2018;39:3947–57.
- 5. Di Carlo A, Bellino L, Consoli D, Mori F, Zaninelli A, Baldereschi M, National Research Program: Progetto FAI. La Fibrillazione Atriale in Italia et al. Prevalence of atrial fibrillation in the Italian elderly population and projections from 2020 to 2060 for Italy and the European Union: the FAI Project. Europace 2019;21:1468–75.
- Lippi G, Sanchis-Gomar F, Cervellin G. Global epidemiology of atrial fibrillation: an increasing epidemic and public health challenge. *Int J Stroke* 2020; 1747493019897870.
- Yousuf OK, Zusterzeel R, Sanders W, Canos D, Dekmezian C, Silverman H et al. Trends and outcomes of catheter ablation for ventricular tachycardia in a community cohort. JACC Clin Electrophysiol 2018;4:1189–99.
- Bollmann A, Ueberham L, Schuler E, Wiedemann M, Reithmann C, Sause A et al. Cardiac tamponade in catheter ablation of atrial fibrillation: german-wide analysis of 21 141 procedures in the Helios atrial fibrillation ablation registry (SAFER). Europace 2018:20:1944–51.
- Kojima T, Fujiu K, Fukuma N, Matsunaga H, Oshima T, Matsuda J et al. Periprocedural complications in patients undergoing catheter ablation of atrial fibrillation without discontinuation of a vitamin K antagonist and direct oral anticoagulants. Circ J 2018;82:1552–7.
- Muthalaly RG, John RM, Schaeffer B, Tanigawa S, Nakamura T, Kapur S et al. Temporal trends in safety and complication rates of catheter ablation for atrial fibrillation. J Cardiovasc Electrophysiol 2018;29:854–60.
- Stroker E, de Asmundis C, Kupics K, Takarada K, Mugnai G, De Cocker J et al. Value
 of ultrasound for access guidance and detection of subclinical vascular complications
 in the setting of atrial fibrillation cryoballoon ablation. Europace 2019;21:434–9.
- 12. Brignole M, Auricchio A, Baron-Esquivias G, Bordachar P, Boriani G, Breithardt OA et al. 2013 ESC Guidelines on cardiac pacing and cardiac resynchronization therapy: the Task Force on cardiac pacing and resynchronization therapy of the European Society of Cardiology (ESC). Developed in collaboration with the European Heart Rhythm Association (EHRA). Europace 2013;15:1070–118.
- Brugada J, Katritsis DG, Arbelo E, Arribas F, Bax JJ, Blomstrom-Lundqvist C et al.;
 ESC Scientific Document Group. 2019 ESC Guidelines for the management of patients with supraventricular tachycardia: the task force for the management of patients with supraventricular tachycardia of the European Society of Cardiology (ESC). Eur Heart J 2020;41:655–720.
- Cronin EM, Bogun FM, Maury P, Peichl P, Chen M, Namboodiri N et al. 2019 HRS/EHRA/APHRS/LAHRS expert consensus statement on catheter ablation of ventricular arrhythmias: executive summary. Europace 2020;22:450–95.
- Kirchhof P, Benussi S, Kotecha D, Ahlsson A, Atar D, Casadei B et al. 2016 ESC Guidelines for the management of atrial fibrillation developed in collaboration with EACTS. Europace 2016;18:1609–78.
- Dan G-A, Scherr D, Jubele K, Farkowski MM, Iliodromitis K, Conte G et al. Contemporary management of patients with syncope in clinical practice: an EHRA physician-based survey. Europace 2020;22:980–7.
- 17. Potpara TS, Ferro C, Lip GYH, Dan GA, Lenarczyk R, Mallamaci F et al. Management of atrial fibrillation in patients with chronic kidney disease in clinical

practice: a joint European Heart Rhythm Association (EHRA) and European Renal Association/European Dialysis and Transplantation Association (ERA/EDTA) physician-based survey. *Europace* 2020;**22**:496–505.

- 18. January CT, Wann LS, Calkins H, Chen LY, Cigarroa JE, Cleveland JC, Jr. et al. 2019 AHA/ACC/HRS Focused Update of the 2014 AHA/ACC/HRS Guideline for the Management of Patients With Atrial Fibrillation: a report of the American College of Cardiology/American Heart Association Task Force on Clinical Practice Guidelines and the Heart Rhythm Society in Collaboration With the Society of Thoracic Surgeons. Circulation 2019;140:e125–51.
- Rymer JA, O'Donnell CI, Plomondon ME, Hess PL, Donahue M, Hebert PL et al. Same-day discharge among patients undergoing elective PCI: insights from the VA CART Program. Am Heart J 2019;218:75–83.
- Taxiarchi P, Martin GP, Kinnaird T, Curzen N, Ahmed J, Ludman P et al. Contributors to the growth of same day discharge after elective percutaneous coronary intervention. Circ Cardiovasc Interv 2020;13:e008458.
- Deyell MW, Leather RA, Macle L, Forman J, Khairy P, Zhang R et al. Efficacy and safety of same-day discharge for atrial fibrillation ablation. JACC Clin Electrophysiol 2020;6:609–19.
- Haegeli LM, Duru F, Lockwood EE, Luscher TF, Sterns LD, Novak PG et al. Feasibility and safety of outpatient radiofrequency catheter ablation procedures for atrial fibrillation. Postgrad Med J 2010;86:395–8.
- Choudhuri I, Desai D, Walburg J, August P, Keller SI, Suri R. Feasibility of early discharge after implantable cardioverter-defibrillator procedures. J Cardiovasc Electrophysiol 2012;23:1123–9.
- Darda S, Khouri Y, Gorges R, Al Samara M, Jain SK, Daccarett M et al. Feasibility and safety of same-day discharge after implantable cardioverter defibrillator placement for primary prevention. Pacing Clin Electrophysiol 2013;36: 885–91
- Hess PL, Greiner MA, Al-Khatib SM, Masoudi FA, Varosy PD, Fogel RI et al. Same-day discharge and risks of mortality and readmission after elective ICD placement for primary prevention. J Am Coll Cardiol 2015;65:955–7.
- Kiani S, Black GB, Rao B, Thakkar N, Massad C, Patel AV et al. The safety and feasibility of same-day discharge after implantation of MICRA transcatheter leadless pacemaker system. J Atr Fibrillation 2019;12:2153.
- Swinning J, Fox K, Billakanty S, Brown S, Chopra N, Fu E et al. Same-day discharge after subcutaneous implantable cardioverter-defibrillator implantation is safe and cost-effective. J Innov Cardiac Rhythm Manage 2020;11:4123–5.
- Marijon E, Albenque JP, Boveda S, Jacob S, Schmutz M, Bortone A et al. Feasibility and safety of same-day home discharge after radiofrequency catheter ablation. Am J Cardiol 2009;104:254–8.
- 29. Opel A, Mansell J, Butler A, Schwartz R, Fannon M, Finlay M et al. Comparison of a high throughput day case atrial fibrillation ablation service in a local hospital with standard regional tertiary cardiac centre care. Europace 2019;21:440–4.
- Reddy SA, Nethercott SL, Chattopadhyay R, Heck PM, Virdee MS. Safety, feasibility and economic impact of same-day discharge following atrial fibrillation ablation. Heart Lung Circ 2020;S1443-9506:30111–6.
- Evans S, Myers EM, Vilasagar S. Patient perceptions of same-day discharge after minimally invasive gynecologic and pelvic reconstructive surgery. Am J Obstet Gynecol 2019;221:621.e1–e7.
- Nensi A, Coll-Black M, Leyland N, Sobel ML. Implementation of a same-day discharge protocol following total laparoscopic hysterectomy. J Obstet Gynaecol Can 2018:40:29–35.

- Amin AP, Crimmins-Reda P, Miller S, Rahn B, Caruso M, Pierce A et al. Novel
 patient-centered approach to facilitate same-day discharge in patients undergoing
 elective percutaneous coronary intervention. J Am Heart Assoc 2018;7:
- Perret X, Bergerot C, Rioufol G, Bonvini RF, Ovize M, Finet G. Same-day-discharge ad hoc percutaneous coronary intervention: initial single-centre experience. Arch Cardiovasc Dis 2009;102:743–8.
- Shroff A, Kupfer J, Gilchrist IC, Caputo R, Speiser B, Bertrand OF et al. Same-day discharge after percutaneous coronary intervention: current perspectives and strategies for implementation. JAMA Cardiol 2016;1:216–23.
- Bartoletti S, Mann M, Gupta A, Khan AM, Sahni A, El-Kadri M et al. Same-day discharge in selected patients undergoing atrial fibrillation ablation. *Pacing Clin Electrophysiol* 2019;42:1448–55.
- Gupta A, Perera T, Ganesan A, Sullivan T, Lau DH, Roberts-Thomson KC et al. Complications of catheter ablation of atrial fibrillation: a systematic review. Circ Arrhythm Electrophysiol 2013;6:1082–8.
- 38. Hosseini SM, Rozen G, Saleh A, Vaid J, Biton Y, Moazzami K et al. Catheter ablation for cardiac arrhythmias: utilization and in-hospital complications, 2000 to 2013. *IACC Clin Electrophysiol* 2017;3:1240–8.
- Krahn AD, Lee DS, Birnie D, Healey JS, Crystal E, Dorian P et al. Predictors of shortterm complications after implantable cardioverter-defibrillator replacement: results from the Ontario ICD Database. Grc Arrhythm Electrophysiol 2011;4:136–42.
- Murakawa Y, Yamane T, Goya M, Inoue K, Naito S, Kumagai K et al. Incidence and predictors of pericardial effusion as an early complication of catheter ablation for atrial fibrillation: the Japanese Catheter Ablation Registry of Atrial Fibrillation (J-CARAF). J Arrhythm 2017;33:430–3.
- 41. Peichl P, Wichterle D, Pavlu L, Cihak R, Aldhoon B, Kautzner J. Complications of catheter ablation of ventricular tachycardia: a single-center experience. *Circ Arrhythm Electrophysiol* 2014;**7**:684–90.
- Nakamura K, Naito S, Sasaki T, Take Y, Minami K, Kitagawa Y et al. Uninterrupted vs. interrupted periprocedural direct oral anticoagulants for catheter ablation of atrial fibrillation: a prospective randomized single-centre study on post-ablation thromboembolic and haemorrhagic events. Europace 2019;21:259–67.
- Ollitrault P, Chequel M, Champ-Rigot L, Bittar P, Pellissier A, Alexandre J et al. Safety of uninterrupted direct oral anticoagulants for ambulatory common atrial flutter catheter ablation: a propensity score-matched cohort study. Heart Rhythm 2020:17:592–9.
- Romero J, Cerrud-Rodriguez RC, Alviz I, Diaz JC, Rodriguez D, Arshad S et al. Significant benefit of uninterrupted DOACs versus VKA during catheter ablation of atrial fibrillation. *IACC Clin Electrophysiol* 2019;5:1396–405.
- Sant'anna RT, Leiria TL, Nascimento T, Sant'anna JR, Kalil RA, Lima GG et al. Meta-analysis of continuous oral anticoagulants versus heparin bridging in patients undergoing CIED surgery: reappraisal after the BRUISE study. Pacing Clin Electrophysiol 2015;38:417–23.
- 46. Sticherling C, Marin F, Birnie D, Boriani G, Calkins H, Dan GA et al.; ESC Scientific Document Group. Antithrombotic management in patients undergoing electrophysiological procedures: a European Heart Rhythm Association (EHRA) position document endorsed by the ESC Working Group Thrombosis, Heart Rhythm Society (HRS), and Asia Pacific Heart Rhythm Society (APHRS). Europace 2015;17:1197–214.
- Ignacio DM, Jarma DJJ, Nicolas V, Gustavo D, Leandro T, Milagros C et al. Current safety of pulmonary vein isolation in paroxysmal atrial fibrillation: first experience of same day discharge. J Atr Fibrillation 2018;11:2077.